University of Salzburg Institute of Computer Science

PS Software Engineering Part I

InfoWarrior

Online Information System for News Agencies

THOMAS ASCHAUER
THORSTEN ENGL
ERICH EICHBERGER
CHRISTIAN ZÖDL

Date: November 21, 2001

Version: 1.0

Contents

1	Intr	roduction (Task 1)	5
	1.1	Rough System Requirements	1
2	The	CRC session	6
	2.1	Fundamentals of the CRC Session	6
	2.2	Planning the CRC Session	6
	2.3	Scenarios	6
		2.3.1 Information Grabbing Process	6
		2.3.2 Information Presentation Process	8
	2.4	Identified Classes	Ĝ
	2.5	Role Allocation	Ĝ
	2.6	Goals	Ĝ
	2.7	± •	10
	2.8	Session Protocol for October 31, 2001	10
	2.9	Session Results	10
3	The	Second CRC Session (Task 3)	11
	3.1		11
	3.2	Essential Use Case Modeling	11
			11
	3.3		13
		3.3.1 Use Case 1	13
		3.3.2 Use Case 2	13
		3.3.3 Use Case 3	14
		3.3.4 Use Case 4	15
		3.3.5 Use Case 5	16
			16
		3.3.7 Use Case 7	17
	3.4	Essential User Interface Prototyping	17
		3.4.1 Introduction	17
		3.4.2 First thoughts	18
	3.5	Session Protocol for November 7, 2001	19
	3.6	Session Results	19
4	The	Identified Use Case Diagrams	20
_	4.1		20
		•	- · 91

4.3	Information Presentation	21
4.4	Information Gathering	22
Wo	rkflow System	23
5.1	Activity Diagram - Competence Management Workflow	23
5.2	Activity Diagram - Story Workflow	24
Ess	ential User Interface Prototypes	25
6.1	Login	25
6.2	User Profile	26
6.3	Check Workflow tasks	26
6.4		27
		27
6.6	Competence Management	28
Ana	alysis Class Diagrams	29
	v	29
		29
		29
7.2	· · · · · · · · · · · · · · · · · · ·	31
		31
•••		31
		31
7.4	Actions	32
	Wo. 5.1 5.2 Ess 6.1 6.2 6.3 6.4 6.5 6.6 Ana 7.1	Workflow System 5.1 Activity Diagram - Competence Management Workflow 5.2 Activity Diagram - Story Workflow Essential User Interface Prototypes 6.1 Login

List of Figures

3.1	User Interface Prototype: Informationgrabber	18
3.2	User Interface Prototype: Informationrequest	19
4.1	Use Case Diagram: Competence Management	20
4.2	Use Case Diagram: Information Delivery	21
4.3	Use Case Diagram: Information Presentation	21
4.4	Use Case Diagram: Information Gathering	22
5.1	Activity Diagram: Competence Management Workflow	23
5.2	Activity Diagram: Story Workflow	24
6.1	Essential User Interface Prototype: Login	25
6.2	Essential User Interface Prototype: User Profile	26
6.3	Essential User Interface Prototype: Workflow task check	26
6.4	Essential User Interface Prototype: Story Visualization	27
6.5	Essential User Interface Prototype: Story Editing	27
6.6	Essential User Interface Prototype: Competence Management	28
7.1	Analysis Class Diagrams: WorkflowSubSystem	30
7.2	Analysis Class Diagrams: WorkflowTasks	31
7.3	Analysis Class Diagrams: RequestHandling	31
7.4	Analysis Class Diagrams: Actions	32

List of Tables

Introduction (Task 1)

This chapter gives an overview about motivation for an online information system for news agencies.

1.1 Rough System Requirements

A News Agency (called "e-News") wants to redesign their information grabbing and information presentation processes with involvement of IT-Systems.

Potential users of the system are persons that collect news and other that retrieve that information. Beside them, also third party systems should be able to gather information out of InfoWarrior.

Therefore we can identify two possible scenarios:

- InfoWarrior will deliver the gathered information to other or proprietary systems by using XML-Technologies.
- Discrete persons will retrieve the gathered information from InfoWarrior. As a prerequisite for this task the information has to be prepared in an ergonomic manner.

Another special requirement is easy maintenance of InfoWarrior, which presumes that there will be no local system installations.

InfoWarrior should also be able to prepare information for the need of individual persons that are accessing the data.

The CRC session

This chapter describes the fundamentals till the finished CRC session.

2.1 Fundamentals of the CRC Session

In effort to get the whole information from a problem the crc card system is a very good invention because information from a customer is mostly incomplete and not very precise.

The CRC session is in general like a "role game". A "player" (developer) represents a class. By stepping through predefined scenarios correlations between the different classes are quite simple found.

A customer joining this session sees the process of the program and is able to request some modifications.

2.2 Planning the CRC Session

The first task in a crc session is to prepare scenarios, which cover all possible steps of the problem.

By stepping through the scenarios possible classes are identified.

2.3 Scenarios

2.3.1 Information Grabbing Process

News Entry with Review

- Reporter Harry Hirsch was in New York when the terror attack happened. He wants to add a headline to InfoWarrior.
- Logging on.
- Input of the headline (plus category, priority and state). Then submit.
- Logging off.

- Hansl vom Dienst, the responsible editor, is logging on.
- He gets a message from InfoWarrior that Harry Hirsch added a headline that is ready for release.
- HvD reviews the headline and releases it.
- Logging off.

News Entry with Post Processing

- Reporter Harry Hirsch heard from an intelligencer that Miss Levinsky bought a cigar shop called "Big Bill".
- Input of the story (plus category, priority and state). Then submit.
- Hansl vom Dienst is logging on.
- He gets a message from InfoWarrior that Harry Hirsch added a story that is ready for release.
- HvD reviews the story and recognizes that there is not enough "sex and crime" in it. He decides that further information gathering is needed.
- Send story for post processing back to Harry.
- Harry gets a message to post process the story.
- After editing the story he sends it to HvD.
- When HvD gets the control message, he checks the story again and releases it.

News Entry with Cancellation

- Reporter Harry Hirsch is in Afghanistan and writes a report about shaved afghan women.
- Input of the report (plus category, priority and state). Then submit.
- HvD gets a message from InfoWarrior that Harry Hirsch added a report that is ready for release.
- HvD reviews the report and cancels it.
- A message is delivered to Harry.

News Entry split to two Reporters

- Reporter Harry Hirsch writes the following headline to InfoWarrior: "Boris Becker and Anna Kournikova in flagranti?"
- HvD gets a message from InfoWarrior that Harry Hirsch added a headline that is ready for release.
- HvD reviews the headline and decides that a report has to be written.
- He sends the headline to Detlef Hirseklau with a comment that the report has highest priority.
- Detlef Hirseklau gets HvDs message, writes the report and sends it for release.
- HvD is very happy about the report and releases it.

2.3.2 Information Presentation Process

News Retrieval by Unknown User

- Wilma Willig surfs to the E-News homepage and requests the latest sport news.
- InfoWarrior gathers the information and sends the result page to Wilma

News Retrieval by Registered User

- Richi Rich is a registered user of E-News and wants to personalize his stock reports.
- Logging on.
- Downloading the XSLT template.
- After modifying the template to meet his own requirements he's making an upload of this file.
- He's requesting the new stock reports.
- InfoWarrior does the customized visualization of the reports.

News Retrieval by Third Party System

- A third party software installed at ÖKM (Österreichisches Kraftfahrer Magazin) needs different news from e-news, so they send an XML request to InfoWarrior.
- The received XML file is processed by the program, and the gathered news are converted to XML format again.
- This results are sent back to ÖKM.

2.4 Identified Classes

When preparing the CRC session we identified the following classes.

- InfoWarrior Request Handler
- InfoWarrior Submit Handler
- InfoWarrior Third Party System Handler
- Database
- News
- Message
- User
- XML engine
- XSLT engine
- File

2.5 Role Allocation

Engl Thorsten Role: Project Leader, Sales representative

Classes: InfoWarrior - Request Handler, InfoWarrior - Submit Handler, InfoWarrior

- Third Party System Handler

Eichberger Erich Role: Software Engineer, System Analyzer

Classes: Database, XML engine, XSLT engine

Zödl Christian Role: Software Engineer, Protocol

Classes: News, Message, File, User

Schwaiger Roland Role: Customer

2.6 Goals

- Full problem definition
- Requirement clarification
- Delimit of requirements
- Minimize risk for misunderstandings
- Class identification
- First approaches to Use Cases

2.7 Open Questions

- Multiple selection of default XSLT types or user specific?
- User hierarchy?
- How many different categories?
- Processing requests from third party system with only a simple XML interpreter, or various formats?

2.8 Session Protocol for October 31, 2001

Present persons:

Dr. Roland Schwaiger (customer representative)

Thorsten Engl (project leader, vendor representative)

Christian Zödl (software architect)

Erich Eichberger (chief of protocol)

2.9 Session Results

According to the information I received the first CRC session was very successful, although the group did a little misinterpretation of the assigned task. We planned the CRC session in very technical terms, but this first meeting with the ordering customer should have been for identifying the whole business problem instead of identifying classes. But as of the very good session preparation almost all business requirements had been matched.

The Second CRC Session (Task 3)

A second CRC session is of advantage to reach a higher state of clarification for the problem. Another point for a second session is to eliminate misapprehensions between the customer and the developers of the problem.

Another way to accomplish the elimination of such disaccordings is the usage of Essential User Interface Prototyping.

3.1 Session Goals

The primary goal of the second CRC session will be the identification of essential use cases with its corresponding actors. Beside, an essential user interface prototype should be discussed.

3.2 Essential Use Case Modeling

3.2.1 Introduction

A use case is a sequence of actions that provide a measurable value to an actor. Another way to look at it is that a use case describes a way in which a real-world actor interacts with the system. An essential use-case, sometimes called a business use case, is a simplified, abstract, generalized use case that captures the intentions of a user in a technology and implementation independent manner. An essential use case is a structured narrative, expressed in the language of the application domain and of users, comprising a simplified, generalized, abstract, technology free and implementation independent description of one task or interaction. An essential use case is complete, meaningful, and well designed from the point of view of users in some role or roles in relation to a system and that embodies the purpose or intentions underlying the interaction.

There are two basic flavors of use case models:

- Essential use case models
- System use case models

There are some basic differences between essential use case modeling and system use case modeling. First, system use cases contains many implementation details embedded in them, in contrast to essential use cases that are limited to describe the interaction of users with the system, not the system details. The writer of system use cases is analyzing and describing requirements imposed by the problem intermingled with implicit decisions about what the user interface is going to be like, whereas the writer of an essential use case does not. The second thing to notice is that the system use case makes references to screen and reports, and the essential use case does not. This reflects implementation details, someone has decided that the system will be implemented as screens, as opposed to HTML pages perhaps, and printed reports. However, the essential use case could just as easily have referred to major user interface elements, the essential version of screens and reports. Third, the system use case has more steps than the essential use case version. This in fact reflects the preferred style of writing use cases: Each use case step should reflect one step and one step only. There are several advantages to this approach: the use case becomes easier to test because each statement is easier to understand and to validate; alternate courses are easier to write because it is easier to branch from a statement when it does one thing only. Fourth, the use case steps are written in the active voice. For example, the statement "The registrar informs the student of the fees" is in active voice whereas "The student is informed of the fees by the registrar" is in passive voice. Writing in the active voice leads to sentences that are succinct.

Essential Use Case Models

An essential use case model, often referred to as a business or abstract use case model, models a technology-independent view of your behavioral requirements.

System Use Case Models

System use case models, also known as concrete use case models or detailed use case models, model your analysis of your behavioral requirements, describing in detail how users will work with your system including references to its user-interface aspects.

Conclusion

A use case is a sequence of actions that provide a measurable value to an actor. Another way to look at it is that a use case describes a way in which a real-world actor interacts with the system.

An essential use-case is a simplified, abstract, generalized use case that captures the intentions of a user in a technology- and implementation-independent manner. It is complete, meaningful, and well designed from the point of view of users in some role or roles in relation to a system and that embodies the purpose or intentions underlying the interaction.

3.3 Essential Use Cases for InfoWarrior

3.3.1 Use Case 1

Name: News Entry with Review

Category: Information grabbing

Preconditions: A reporter wants to add a story to InfoWarrior.

Postconditions: The story will be released.

Basic Course of Action: Use case sequence

- 1. Start of use case.
- 2. Reporter Harry Hirsch was in New York when the terror attack happened. He wants to add a headline to InfoWarrior.
- 3. Logging on.
- 4. Input of the headline (plus category, priority and state).
- 5. Submit.
- 6. Logging off.
- 7. Hansl vom Dienst, the responsible editor, is logging on.
- 8. He retrieves his messages.
- 9. HvD reads a system generated message that a new story is waiting for release.
- 10. HvD reviews the headline and releases it.
- 11. Logging off.
- 12. The use case ends.

3.3.2 Use Case 2

Name: News Entry with Post Processing

Category: Information grabbing

Preconditions: A reporter wants to add a story to InfoWarrior.

Postconditions: The corrected story will be released.

- 1. Start of use case.
- 2. Reporter Harry Hirsch heard from an intelligencer that Miss Levinsky bought a cigar shop.
- 3. Logging on.
- 4. Input of the story (plus category, priority and state).

- 5. Submit.
- 6. Hansl vom Dienst is logging on.
- 7. He retrieves his messages.
- 8. HvD reads a system generated message that a new story is waiting for release.
- 9. He searches the story.
- 10. HvD reviews the story and recognizes that there is not enough "sex and crime" in it. He decides that further information gathering is needed.
- 11. HvD sets the story's state to "post process".
- 12. Harry retrieves his messages.
- 13. He reads the message to post process the story.
- 14. HH searches the story.
- 15. After editing the story he sends it for release again.
- 16. HH logging off.
- 17. HvD reads a system generated message that the story is waiting for release again.
- 18. HvD reviews and releases the story.
- 19. HvD logging off.
- 20. The use case ends.

3.3.3 Use Case 3

Name: News Entry with Cancellation

Category: Information grabbing

Preconditions: A reporter wants to add a story to InfoWarrior.

Postconditions: The story will be canceled.

- 1. Start of use case.
- 2. Reporter Harry Hirsch is in Afghanistan and writes a report about afghan women.
- 3. Logging on.
- 4. Input of the report (plus category, priority and state).
- 5. Submit.
- 6. Logging off.
- 7. Hansl vom Dienst, the responsible editor, is logging on.
- 8. He retrieves his messages.

- 9. HvD gets a message from InfoWarrior that Harry Hirsch added a report that is ready for release.
- 10. HvD reviews the report and cancels it.
- 11. InfoWarrior delivers a message to Harry.
- 12. Logging off.
- 13. The use case ends.

3.3.4 Use Case 4

Name: News Entry split to two Reporters

Category: Information grabbing

Preconditions: A reporter wants to add a story to InfoWarrior.

Postconditions: The story is released, written by two different reporters.

- 1. Start of use case.
- 2. Reporter Harry Hirsch logging on.
- 3. Reporter Harry Hirsch writes the following headline to InfoWarrior: "Boris Becker and Anna Kournikova in flagranti?"
- 4. Logging off.
- 5. Hansl vom Dienst, the responsible editor, is logging on.
- 6. He retrieves his messages.
- 7. HvD gets a message from InfoWarrior that Harry Hirsch added a report that is ready for release.
- 8. HvD is searching for the headline.
- 9. HvD reviews the headline and decides that a report has to be written.
- 10. He sends the headline to Detlef Hirseklau with a comment that the report has highest priority.
- 11. Detlef Hirseklau is logging on.
- 12. He retrieves his messages.
- 13. Detlef Hirseklau reads HvDs message.
- 14. He writes the report and sends it for release.
- 15. Logging off.
- 16. HvD retrieves his messages.
- 17. HvD gets a message from InfoWarrior that the story is ready for release.
- 18. He is searching for the story.
- 19. Hansl releases the story.
- 20. Logging off.
- 21. The use case ends.

3.3.5 Use Case 5

Name: News Retrieval by Unknown User

Category: Information presentation

Preconditions: A user wants to retrieve information.

Postconditions: He gets a info presentation.

Basic Course of Action: Use case sequence

1. Start of use case.

- 2. Wilma Willig surfs to the E-News homepage and requests the latest sport news.
- 3. InfoWarrior gathers the information and sends the result page to Wilma.

4. The use case ends.

3.3.6 Use Case 6

Name: News Retrieval by Registered User

Category: Information presentation

Preconditions: A user wants to retrieve information with personalized visualization.

Postconditions: The users visualization will be permanently changed and all the information will be presented in the personal manner.

- 1. Start of use case.
- 2. Richi Rich is a registered user of E-News and wants to personalize his stock reports.
- 3. Logging on.
- 4. Richi is going to personal configuration.
- 5. RR chooses another presentation template.
- 6. He's requesting the new stock reports.
- 7. InfoWarrior does the customized visualization of the reports.
- 8. Logging off.
- 9. The use case ends.

3.3.7 Use Case 7

Name: News Retrieval by Third Party System

Category: Information presentation

Preconditions: A third party system tries to gather information from InfoWarrior by

using XML technologies.

Postconditions: The requested information is delivered.

Basic Course of Action: Use case sequence

1. Start of use case.

- 2. A third party software installed at ÖKM (Österreichisches Kraftfahrer Magazin) needs different news from e-news.
- 3. The third party software (TPS) sends authentification information.
- 4. InfoWarrior grants access.
- 5. TPS sends an XML request to InfoWarrior.
- 6. The received XML file is processed by the program, and the gathered news are converted to XML format again.
- 7. This results are sent back to ÖKM.
- 8. TPS is logging off.
- 9. The use case ends.

3.4 Essential User Interface Prototyping

3.4.1 Introduction

The user interface (UI) is the portion of software that a user directly interacts with. An essential user interface prototype is a low-fidelity model, or prototype, of the UI for your system it represents the general ideas behind the UI but not the exact details. Essential UI prototypes represent user interface requirements in a technology independent manner, just as essential use case models do for behavioral requirements. An essential user interface prototype is effectively the initial state, the beginning point, of the user interface prototype for your system. It models user interface requirements, requirements which are evolved through analysis and design to result in the final user interface design for your system.

There are two basic differences between essential user interface prototyping and traditional UI prototyping. First, the goal is to focus on users and their usage of the system, not system features. This is one of the reasons why essential use case modeling and essential user interface prototyping should be performed in tandem: they each focus on usage. Second, prototyping tools are very simple, including white boards, flip chart paper, and sticky notes. The minute that electronic technology is introduced to prototyping efforts a design decision about the implementation technology may habe been made. If an HTML development tool is used to build a user interface prototype then

immediately the design space to the functionality supported is narrowed within browsers. If Java development environment is chosen, then the design space has been narrowed to Java, the same occures if a Windows-based prototyping tool will be used. Understand the problem first, then solve it.

3.4.2 First thoughts

An Essential User Interface Prototype for the information grabbing process may result in this:

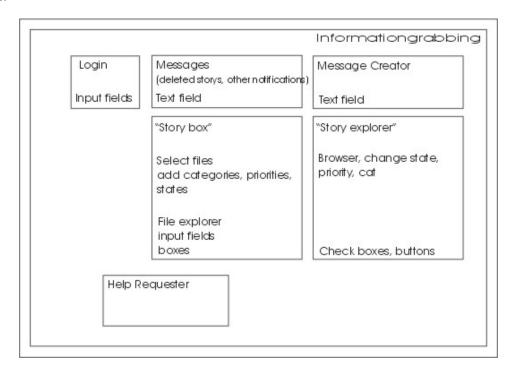


Figure 3.1: User Interface Prototype: Informationgrabber

Another prototype for the information request process may look like this:

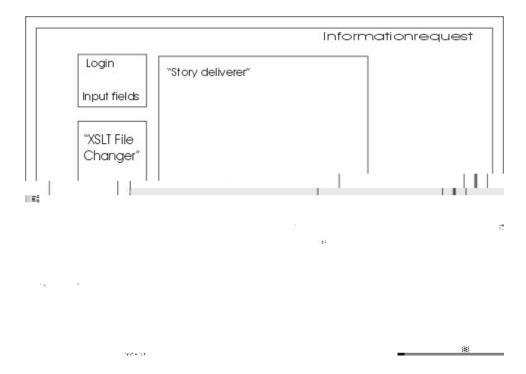


Figure 3.2: User Interface Prototype: Information request

3.5 Session Protocol for November 7, 2001

Present persons:

Dr. Roland Schwaiger (customer representative)

Thomas Aschauer (project leader, vendor representative)

Erich Eichberger (software architect)

Thorsten Engl (software developer)

Christian Zödl (chief of protocol)

3.6 Session Results

The second CRC-Session was very successful, because we clarified further system requirements and identified new use-cases and gui requirements. One of the biggest steps forward to a reasonably complete system specification was the discovery that our system should have some abilities to manage business workflow in the target companies.

The Identified Use Case Diagrams

By working through the scenarios and the essential use cases the following use cases were identified.

Due to the new software requirement that some workflow system functions should be included, we had to add a new method for handling such cases. Therefore the old message driven quasi-workflow machine will be replaced by a template driven full enhanced workflow engine.

4.1 Competence Management

Competence management enables a secretary to manage illness or vacation of employees. This is a very important part of the new workflow system because it enables the software to automatically decide the responsibility of persons for open workflow tasks, even when the original responsible person is not available.

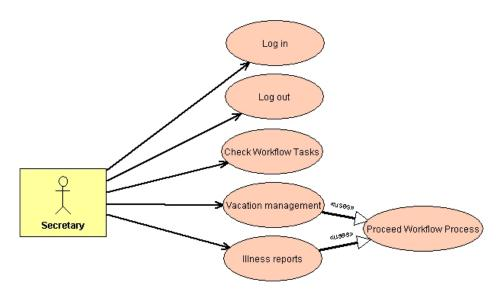


Figure 4.1: Use Case Diagram: Competence Management

4.2 Information Delivery

Third party systems are able to subscribe to InfoWarrior, to get the latest news on demand.

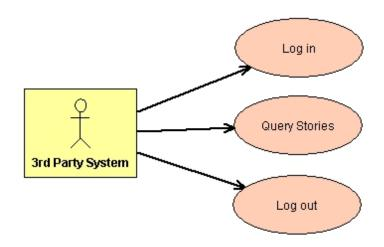


Figure 4.2: Use Case Diagram: Information Delivery

4.3 Information Presentation

Why collect stories if nobody can read them? Presentation of stories can be found here.

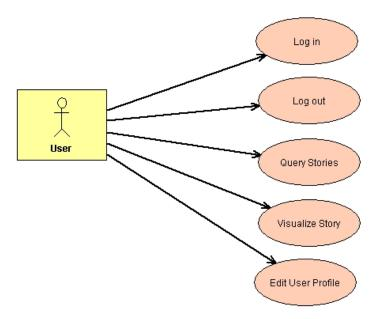


Figure 4.3: Use Case Diagram: Information Presentation

4.4 Information Gathering

The most complex use case diagram, can be found here. It shows the creation of a story until its release or cancellation.

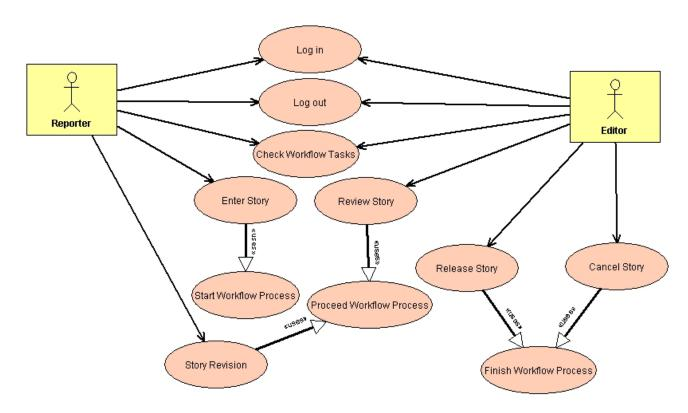


Figure 4.4: Use Case Diagram: Information Gathering

Workflow System

The workflow system of InfoWarrior is a template driven system that is capable of managing different workflow processes at the same time, independent of the initiating user. The change of the responsibility of a task is also a very common used function. The different workflow processes we have identified are modeled in UML by using activity diagrams, as show below:

5.1 Activity Diagram - Competence Management Workflow

The handling of illness reports and vacation planing of epmloyees is show in this activity diagram.

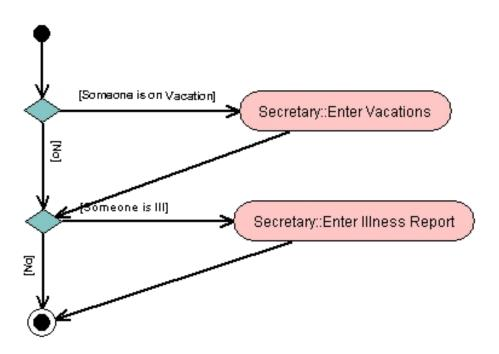


Figure 5.1: Activity Diagram: Competence Management Workflow

5.2 Activity Diagram - Story Workflow

Workflow from the input of the story in the system, until its complete tation and release, or due the lack of 1/Entropy its cancellation.

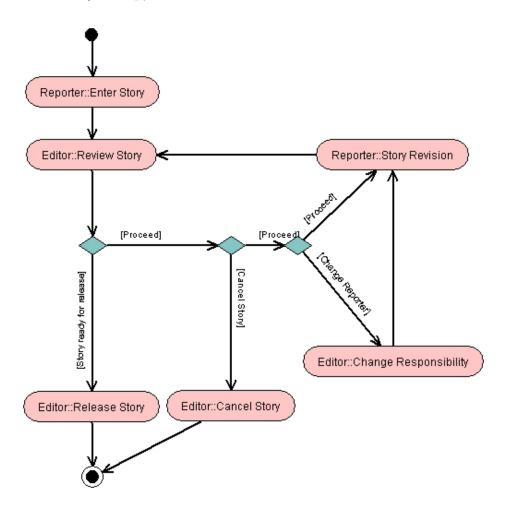


Figure 5.2: Activity Diagram: Story Workflow

Essential User Interface Prototypes

6.1 Login

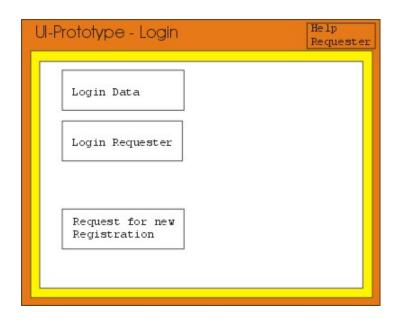


Figure 6.1: Essential User Interface Prototype: Login

6.2 User Profile

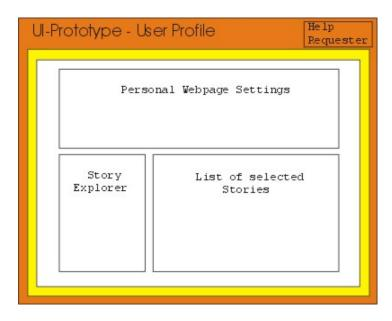


Figure 6.2: Essential User Interface Prototype: User Profile

6.3 Check Workflow tasks

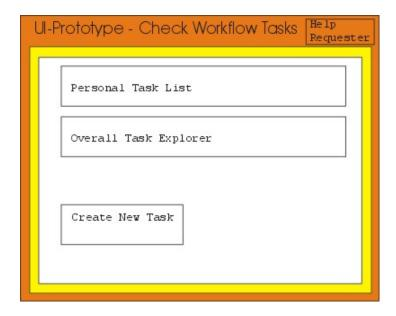


Figure 6.3: Essential User Interface Prototype: Workflow task check

6.4 Story Visualization

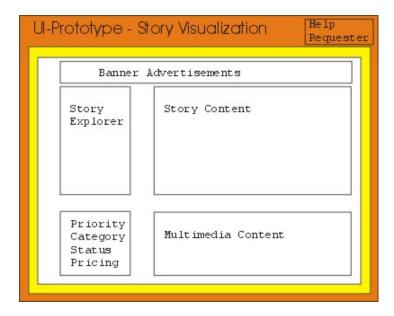


Figure 6.4: Essential User Interface Prototype: Story Visualization

6.5 Story Editing

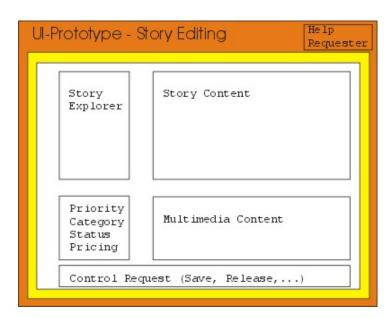


Figure 6.5: Essential User Interface Prototype: Story Editing

6.6 Competence Management

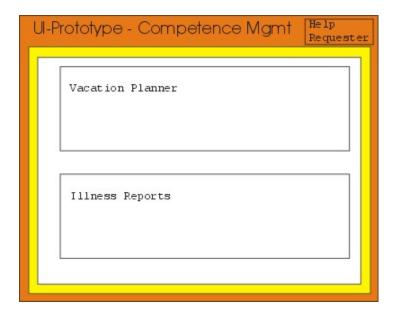


Figure 6.6: Essential User Interface Prototype: Competence Management

Analysis Class Diagrams

7.1 WorkflowSubSystem

7.1.1 Used Patterns

Memento Design Pattern The memento pattern is used to record and export the inner state of an object, without loose of its inner encapsulation, to obtain the ability to return to this state later on. Taken from [1][Pages 317-332].

7.1.2 Class Diagram

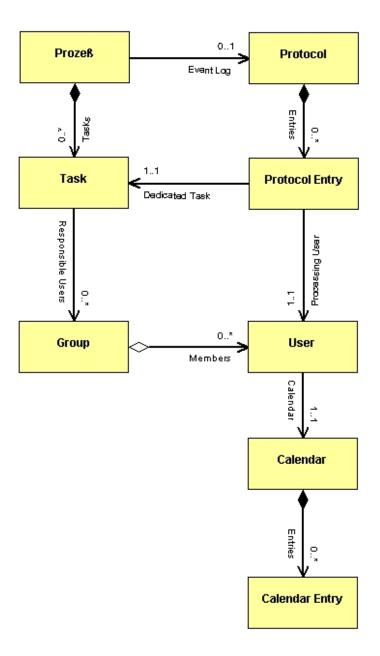


Figure 7.1: Analysis Class Diagrams: WorkflowSubSystem

7.2 WorkflowTasks

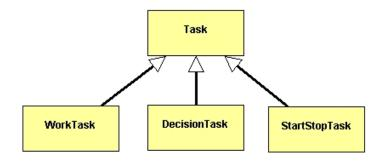


Figure 7.2: Analysis Class Diagrams: WorkflowTasks

7.3 RequestHandling

7.3.1 Used Patterns

FrontController The request handling mechanism must control and coordinate processing of each user across multiple requests. Such control mechanism my be managed in either a centralized or decentralized manner. Taken from [2][Pages 172-185].

Command Encapsulate a command as an object. To obtain the ability, to vary the parameters of clients with different requests, to put operations into a queue, to create a log and to undo operations. Taken from [1][Pages 245-256]

7.3.2 Class Diagram

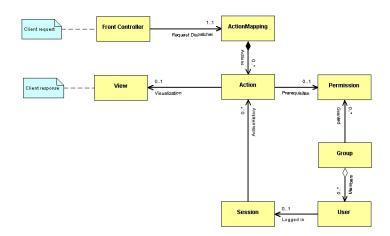


Figure 7.3: Analysis Class Diagrams: RequestHandling

7.4 Actions

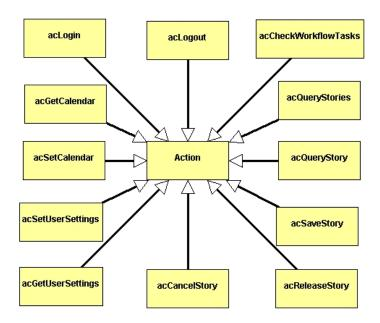


Figure 7.4: Analysis Class Diagrams: Actions

Bibliography

- [1] Erich Gamma; Richard Helm; Ralph Johnson; John Vlissides. *Entwurfsmuster Elemente wiederverwendbarer objektorientierter Software*. Addison-Wesley, 1st edition, 1996. ISBN 3-89319-950-0.
- [2] Deepak Alur; John Crupi; Dan Malks. Core J2EE Patterns Best Practices and Design Strategies. Sun Microsystems, Inc., 1st edition, 2001. ISBN 0-13-064884-1.